#### Important Risk Warning

- · The mention of any investment product should not be construed as representing a recommendation to buy or sell that product, nor does it represent a forecast on future performance of the product.
- Unit Trusts are investment products and some may involve derivatives. The value of investments and units may go down and up, and the investor may not get back the original sum invested. Past performance is not necessarily indicative of future performance. In a worst case scenario, the value of the fund may worth substantially less than the original amount you have invested (and in an extreme case could be worth nothing).
- Investors and potential investors must not solely rely on the content in this website to make investment decisions and should read carefully and understand the offering documents (including the prospectus and full text of the risk factors stated therein), available at HSBC branches and at the fundhouses' webpages, before investing.
- Before you make any investment decision, you may wish to consult a financial adviser. In the event that you choose not to seek advice from a financial adviser, you should carefully consider whether the investment product is suitable for you.

ి HSBC Global Fund Approvals and Research List 📴 Top 10 Performers 🏻 CPFIS/SRS 🔼 MIP



**HSBC Fund Code: GESSC** 

Fund Name: Goldman Sachs Emerging Markets Debt Portfolio - Other Currency Shares (Stable MDist) SGD-Hedged Cash

HSBC Risk Level: 4

The Portfolio seeks total returns consisting of income and capital appreciation by investing primarily in fixed income securities of Emerging Markets government and corporate issuers. The Portfolio will, under normal circumstances, invest at least two thirds of its net assets (excluding cash and cashequivalents) in fixed income Transferable Securities issued by Emerging Markets governments or by companies that are domiciled in, or derive the predominant proportion of their revenues or profits from Emerging Markets.

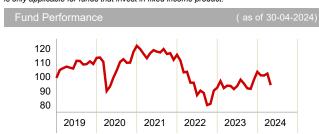
HSBC investment category: **Emerging Markets Bond** 

Fixed Income Investment style:

Interest rate sensitivity:

Investment instrument: Stock, Bond, Cash, Other

Investment style is only applicable for funds that invest in equities. Interest rate sensitivity is only applicable for funds that invest in fixed income product.



Fund indexed performance (initial value =100%). Performance statistics are based on bid to bid/ NAV to NAV prices of the fund with dividend reinvested, in USD

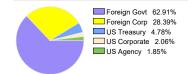
2019	2020	2021	2022	2023	YTD
6.44	-0.18	-8.60	-24.84	4.24	<b>-</b> 5.99

# Asset allocation

Stock	Bond	Cash	Other
0.01%	94.34%	5.62%	0.04%

Total number of equity holdings: 7 Total number of bond holdings: 541

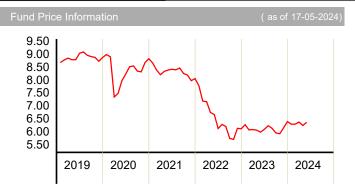
#### Bond holdings sector allocation



Top 5 bond holdings country exposure

Country exposure	%
United States	9.51
Mexico	6.40
Colombia	4.37
South Africa	4.07
Turkey	3.94

Top 10 holdings	( as of 31-03-2024)
Holdings	% of net asset
SR218991 IRS USD R F 3.35000 2 CCPOIS	9.34
SR224323 IRS USD R F 3.69610 2 CCPOIS	7.69
US 2YR NOTE (CBT) JUN24 XCBT 20240628	4.56
SR223072 IRS BRL R F 10.85000 CCPNDFPREDISWA	AP 4.27
SR227020 IRS MXN R F 9.25000 2 CCPVANILLA	3.18
SR226804 IRS KRW R F 3.25000 2 CCPNDF	2.96
US 5YR NOTE (CBT) JUN24 XCBT 20240628	2.72
SR226557 IRS BRL R F 9.75000 CCPNDFPREDISWA	AP 2.26
BR218992 IRS USD R V 00MSOFR 1 CCPOIS	2.16
BR227021 IRS MXN R V 01MTIIE 1 CCPVANILLA	2.13
% of asset in Top 10 holdings:	41.28



Fund price movement is calculated on bid to bid/ NAV to NAV basis in fund class currency (SGD)

Indicative fund price

NAV: SGD6.4
Bid: Offer: Change vs previous trading day: -0.31%

52 week low-high: SGD5.82 - SGD6.44

Fund price information is provided based on the latest fund trading date.

	( as of 30-04-2024)
-6.88%	
14.58%	
-0.47	
_	
-	
	14.58%

Fund statistics are calculated by using 3 years historical data, and are not calculated for fund which is less than 3 years old.

Sharpe ratio: Morningstar Asia Limited used the USTREAS T-Bill Auction Ave 3 Mon as the risk free factor for calculation

## Dividend Information (as of 30-04-2024)

Target distribution frequency: Monthly
Dividend yield: 5.42%
Last dividend paid (per unit): SGD0.03
Last ex-dividend date: 18-03-2024

Dividend yield is the dividend amount declared over the past twelve months as a percentage of the last month-end fund unit price, shown in 2 decimal places. The amount of dividend may not be quaranteed by Fund House.

## Other Fund Classes Available With HSBC

GESUR-(Base Shares (Stable MDist) GESUC-(Base Shares (Stable MDist)

USD Reinvest) USD Cash)

GESSR-(Other Currency Shares (Stable GEDER-(Other Currency Shares (M-Dist)

High(5)

MDist) SGD-Hedged Re) EUR-Hedged Reinvest)

GEDEC-(Other Currency Shares (M-Dist) GEDUA-(Base Shares (Acc.) USD) EUR-Hedged Cash) GEDUC-(Base Shares (M-Dist) USD

GEDUR-(Base Shares (M-Dist) USD Cash)

Reinvest)

GEDSR-(Other Currency Shares SGD-

Hedged Reinvest)

Yield And Credit Information	( as of 31-03-2024)

Average current yield: 5.73%
Average yield to maturity: 7.20%
Average duration: 6.70 years

Average credit quality: BB Credit quality breakdown

 AAA
 4.80%
 BB
 27.45%

 AA
 1.95%
 B
 18.15%

 A
 8.86%
 Below B
 6.55%

 BBB
 29.79%
 Not Rated
 2.46%

Current yield refers to the annual interest of the bonds divided by the market price of a bond. Yield to maturity is the rate of return anticipated on a bond if it is held until the maturity date, assumed that all coupons are reinvested at the same rate. Duration is a measure of the sensitivity of the price (the value of principal) of a fixed-income investment to a change in interest rates. Credit quality is based on Standard and Poor's classification.

#### Fees And Charges

Initial charge: 0.055
Annual management fee (Maximum): 0.0125
Distribution fee: Redemption fee: 0

Performance fee:

The listed information may not cover all the fees and charges imposed on a fund. Please refer to the respective offering documents of the fund for details of relevant fees and charges

#### Other Fund Information

Fund class currency: SGD Fund class inception date: 15-07-2016

Fund manager Angus Poll (21.10.2016)

Fund manager Angus Bell (31-10-2016)

capital. Very careful selection of product and very active market monitoring and management may be required to control

This product may be suitable for investors who are happy to accept high level of investment risk

(Manager start date):

Initial Invesment Amount:

Fund house: Goldman Sachs (Singapore) Pte.

1000

Morningstar Rating: Not Rated ISIN: LU1439553899

Specific Attitude towards Risk Level of Investment Product Suitable for Description The product has no investment element and hence no price volatility, and is 100% capital protected upon maturity (for Products with NO investment risk Secure products with scheduled maturity). The price volatility of the product is low, and the project is normally 100% capital protected upon maturity (for products with Low(1) scheduled maturity). Customer may adopt a passive strategy on the investment Cautious This product may be suitable for investors who are happy to accept low level of investment risk. The price volatility of the product is low to medium. Some market monitoring may be required to control relevant risks of Low to Medium(2) the product. This product may be suitable for investors who are happy to accept low-to-medium of investment risk.

The price volatility of the product is medium. Active market monitoring and management may be required to control the Balanced Medium(3) relevant risks. This product may be suitable for investors who are happy to accept medium level of investment risk. The price volatility of the product is medium to high. Customers may need to realize immediate loss of certain portion of capital. Careful selection of product and active market monitoring and management may be required to control the relevan Adventurous Medium to High(4) This product may be suitable for investors who are happy to accept medium-to-high level of investment risk.

The price volatility of the product is medium to high. Customers may need to realize immediate loss of certain portion of

## Disclaimers

Speculative

The information in this website relating to Unit Trusts are provided by Morningstar Asia Limited ("Information Provider") to HSBC Bank (Singapore) Limited (the "Bank") unless otherwise specified. For technical reasons, certain information provided by Information Provider may be different from that supplied by the respective fund houses.

. e relevant risks line or system failure. The information contained herein is solely for personal and non-commercial use and for reference only, and the information are not intended to provide professional advice nor is HSBC, in providing such information intended to be advising on Unit Trust. The information contained in this website is not and should not be construed as an offer to sell or the solicitation of an offer to purchase or subscribed for any Unit Trusts or other investments or products or deposit. The information contain herein may not be copied or re-distributed by any means.

Investment involves risk. Investments are not obligations of, deposits in, insured or guaranteed by HSBC Bank (Singapore) Limited. The information contained on this web site is intended for Singapore residents only and should not be construed as a distribution, an offer to sell, or a solicitation to buy any securities in any jurisdiction where such activities would be unlawful under the laws of such jurisdiction, in particular the United States of America and Canada.

Issued by HSBC Bank (Singapore) Limited