## Important Risk Warning

- · The mention of any investment product should not be construed as representing a recommendation to buy or sell that product, nor does it represent a forecast on future performance of the product.
- Unit Trusts are investment products and some may involve derivatives. The value of investments and units may go down and up, and the investor may not get back the original sum invested. Past performance is not necessarily indicative of future performance. In a worst case scenario, the value of the fund may worth substantially less than the original amount you have invested (and in an extreme case could be worth nothing).
- Investors and potential investors must not solely rely on the content in this website to make investment decisions and should read carefully and understand the offering documents (including the prospectus and full text of the risk factors stated therein), available at HSBC branches and at the fundhouses' webpages, before investing.
- Before you make any investment decision, you may wish to consult a financial adviser. In the event that you choose not to seek advice from a financial adviser, you should carefully consider whether the investment product is suitable for you.

∸ HSBC Global Fund Approvals and Research List 🧧 Top 10 Performers 🍘 CPFIS/SRS 🔼 MIP

**HSBC Fund Code:** 

Fund Name: FTIF Franklin US Opportunities Fund A(acc)RMB-H1

HSBC Risk Level: 3

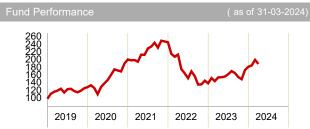
**FUORA** 

The Fund's investment objective is capital appreciation.

HSBC investment category: **US** Equity Investment style: Equity Interest rate sensitivity:

Investment instrument: Stock, Cash, Other

Investment style is only applicable for funds that invest in equities. Interest rate sensitivity is only applicable for funds that invest in fixed income product.



Fund indexed performance (initial value =100%). Performance statistics are based on bid to bid/ NAV to NAV prices of the fund with dividend reinvested, in USD

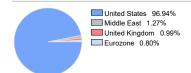
2019	2020	2021	2022	2023	YTD
24.56	36.46	12.66	-41.84	26.82	6.11

# Asset allocation

Stock	Bond	Cash	Other
97.77%	0.00%	0.44%	1.79%

73 Total number of equity holdings: Total number of bond holdings: 1

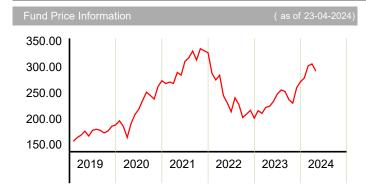
Equity holdings geographical allocation



## Equity holdings sector allocation



Top 10 holdings	( as of 31-03-2024)
Holdings	% of net asset
NVIDIA CORP	8.25
AMAZON.COM INC	6.66
META PLATFORMS INC	5.45
MICROSOFT CORP	5.35
MASTERCARD INC	3.48
SERVICENOW INC	2.56
APPLE INC	2.50
ELI LILLY & CO	2.49
MONOLITHIC POWER SYSTEMS INC	2.12
CHIPOTLE MEXICAN GRILL INC	2.11
% of asset in Top 10 holdings:	40.97



Fund price movement is calculated on bid to bid/ NAV to NAV basis in fund class currency (CNY)

Indicative fund price

NAV: CNY294.38

Bid: Offer:

Change vs previous trading day: 1.81%

52 week low-high: CNY218.87 - CNY310.94

Fund price information is provided based on the latest fund trading date.

Fund Statistic		( as of 31-03-2024)
Annualised return:	-0.99%	
Standard deviation:	24.03%	
Sharpe ratio:	-	
Alpha:	-	
Beta:	-	

Fund statistics are calculated by using 3 years historical data, and are not calculated for fund which is less than 3 years old

## Other Fund Classes Available With HSBC

TUOS-(Class A ACC SGD) FUOSA-(Class A Acc SGD-H) FUOUA-(Class A Acc USD) FUOEA-(Class A Acc EUR-H)

Fees	മരി	201	race

Initial charge: 0.05 Annual management fee (Maximum): 0.01 Distribution fee: Redemption fee: 0 Performance fee:

The listed information may not cover all the fees and charges imposed on a fund. Please refer to the respective offering documents of the fund for details of relevant fees and charges

**Initial Invesment Amount:** 

Fund class currency: CNY

Fund class inception date: 07-11-2014

Fund share class size(Mil): USD74.35 (as of 28-03-2024) Fund manager Grant Bowers (01-03-2007) (Manager start date): Sara Araghi (01-05-2016)

1000

Franklin Templeton Investment Funds Fund house:

Morningstar Rating: Not Rated LU1129996390 ISIN:

Specific Attitude towards Investment Risks	Risk Level of Investment Product Suitable for Consideration	Description
Secure	Products with NO investment risk	The product has no investment element and hence no price volatility, and is 100% capital protected upon maturity (for products with scheduled maturity).
		The price volatility of the product is low, and the project is normally 100% capital protected upon maturity (for products with scheduled maturity). Customer may adopt a passive strategy on the investment.  This product may be suitable for investors who are happy to accept low level of investment risk.
	Low to Medium(2)	The price volatility of the product is low to medium. Some market monitoring may be required to control relevant risks of the product.
Balanced	Medium(3)	This product may be suitable for investors who are happy to accept low-to-medium of investment risk.  The price volatility of the product is medium. Active market monitoring and management may be required to control the relevant risks.
	, ,	This product may be suitable for investors who are happy to accept medium level of investment risk.
Adventurous Med Speculative	Medium to High(4)	The price volatility of the product is medium to high. Customers may need to realize immediate loss of certain portion of capital. Careful selection of product and active market monitoring and management may be required to control the relevant risks.
		This product may be suitable for investors who are happy to accept medium-to-high level of investment risk.
	High(5)	The price volatility of the product is medium to high. Customers may need to realize immediate loss of certain portion of capital. Very careful selection of product and very active market monitoring and management may be required to control the relevant risks.
Disclaimers:		This product may be suitable for investors who are happy to accept high level of investment risk.

The information in this website relating to Unit Trusts are provided by Morningstar Asia Limited ("Information Provider") to HSBC Bank (Singapore) Limited (the "Bank") unless otherwise specified. For technical reasons, certain information provided by Information Provider may be different from that supplied by the respective fund houses.

Neither the Information Provider nor the Bank guarantee or endorse the accuracy, reliability and completeness of the information provided by the Information Provider or that it is up-to date, and that such information has not been independently verified by the Bank. The Bank disclaims liability for any errors, omissions or inaccuracies in the information provided in this website. The Bank also disclaims liability for any loss or damages resulting from the use of information contained herein, or the inability to use such information or in connection with any error, interruption, delay in operation or incomplete transmission, line or system failure. The information contained herein is solely for personal and non-commercial use and for reference only, and the information are not intended to provide professional advice nor is HSBC, in providing such information intended to be advising on Unit Trust. The information contained in this website is not and should not be construed as an offer to sell or the solicitation of an offer to purchase or subscribed for any Unit Trusts or other investments or products or deposit. The information contain herein may not be copied or re-distributed by any means.

Investment involves risk. Investments are not obligations of, deposits in, insured or guaranteed by HSBC Bank (Singapore) Limited. The information contained on this web site is intended for Singapore residents only and should not be construed as a distribution, an offer to sell, or a solicitation to buy any securities in any jurisdiction where such activities would be unlawful under the laws of such jurisdiction, in particular the United States of America and Canada.

Issued by HSBC Bank (Singapore) Limited